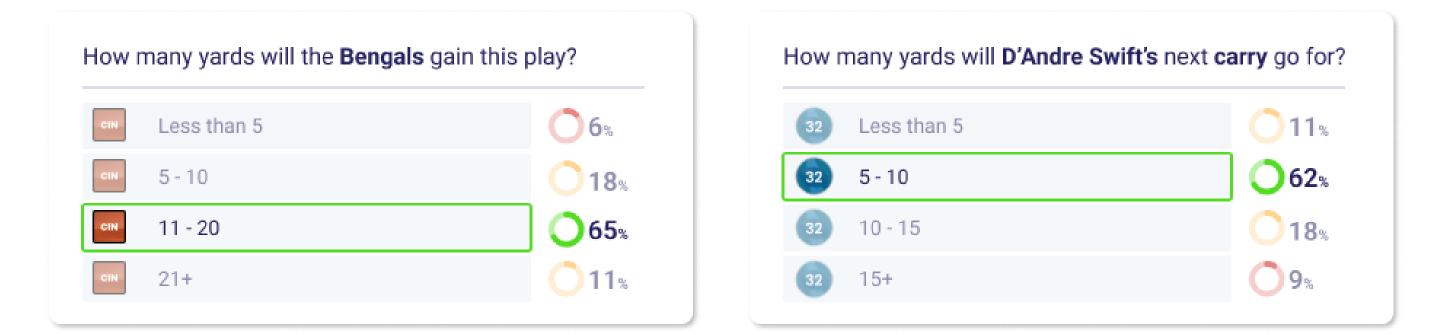


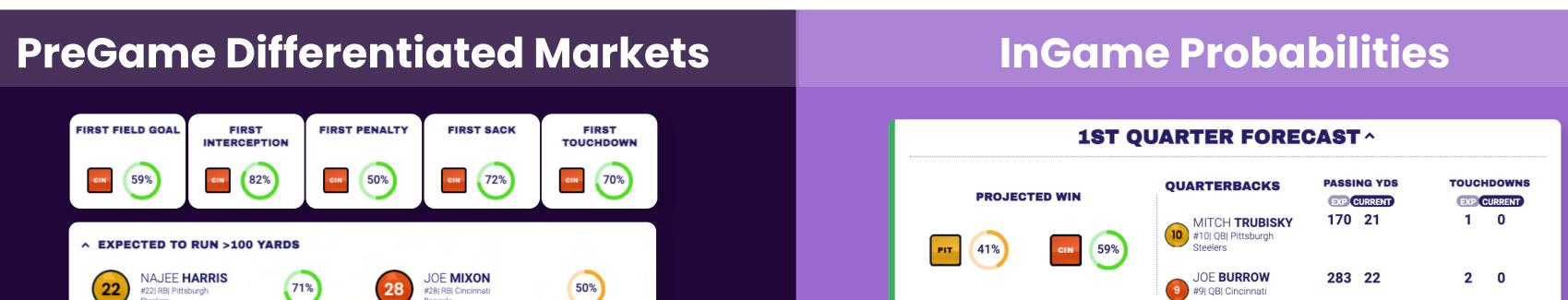
THE NFL SEASON 2023 SuperCharged by Artificial Intelligence

Powering Seasonal Probabilities to InGame Micro Markets

Introducing... Micro Markets



Producing player-specific micro markets for varied ingame events. Updating as the game progresses, micro projections reflect the impact of the most important game changes including injury, positional and all other performance inputs.





Generating all team and player predictions for a specific head to head, 14 days out all the way to kickoff. Unique events, such as who will make the first touchdown, field goal or sack.

RUNNING BACKS	RUSHING YDS	WIDE RECEIVERS	
22 NAJEE HARRIS #22 RB Pittsburgh Steelers	85 8	CHASE CLAYPOOL #10 WR Chicago Bears	67 13
JOE MIXON #28 RB Cincinnati Bengals	48 9	TYLER BOYD #83 WR Cincinnati Bengals	57 14

Providing team and player projections for a specific game during game play. Producing a multitude of probabilities such as the % chance for the next play to be a passing play.

EV Probabilities

Receiving Yards				
BETMGM	STAR RATING OVER	STAR RATING UNDER		
89 TYLER HIGBEE		41.5 U1.85 * * * *		
ALLEN ROBINSON	01.90	63.5 U1.85 * * * *		
14 STEFON DIGGS	★★★★★ 01.85	68.5 U1.87 * * * *		
COOPER KUPP		93.5 U1.87		
6 ISAIAH MCKENZIE	01.85	26.5 U1.90		

Projecting the probability distribution for upcoming player statistics, the AI determines the expected value on market prop lines. Available as a star-rating system.

Injury Impact - IP

InGame Notifications



Proprietary AI modeling projects the performance of every player on the home and away team, based on inactive players. In seconds, the system generates improved or decreased performances on every projected stat for every player.

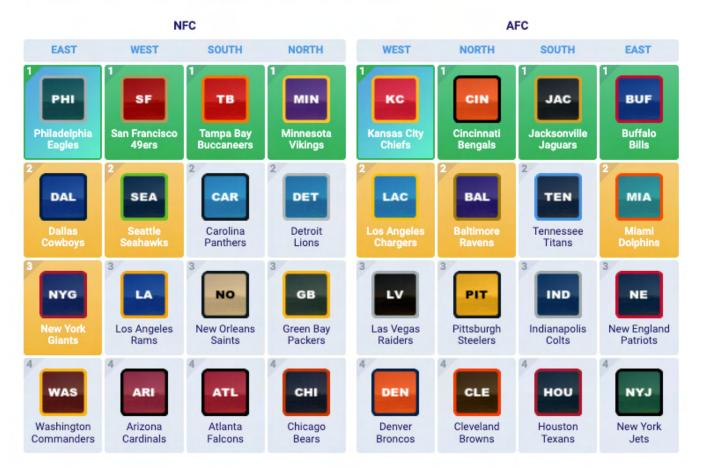
• PLAYER INJURY: 033 TYLER BOYD	
<section-header><section-header><section-header><section-header></section-header></section-header></section-header></section-header>	

During ingame play, our dynamic system produces push alerts for injuries as well as when the win/loss probability has shifted to the opposite team.

Seasonal Futures Probabilities

WINNERS AND WILDCARDS

Predicted 1st Seed of the Conf. Predicted Div. Winner Predicted Wildcard



TOP PERFORMING OF ALL

 $\mathsf{QB} \Rightarrow \quad \mathsf{RB} \Rightarrow \quad \mathsf{TE} \Rightarrow \quad \mathsf{WR} \Rightarrow \quad \mathsf{K} \Rightarrow \quad \mathsf{P} \Rightarrow \quad \mathsf{DE} \Rightarrow \quad \mathsf{LB} \Rightarrow \quad \mathsf{CB} \Rightarrow \quad \mathsf{SAF} \Rightarrow$ QB ^ Patrick Mahomes Justin Herbert Kirk Cousins Kansas City Chiefs Los Angeles Chargers Minnesota Vikings 8 15 YDS 5319 YDS 4716 YDS 4589 TD 42 TD 24 TD 30

BEST RECORD OVERALL



SUPERBOWL



Including predictions such as the expected team rank and seeding at the end of the season, or which players are expected to lead in certain statistics, the seasonal outlook is extremely valuable.

Quarter-by-Quarter InGame NFL WL Results Graph



To Learn More About NFL and our other Sports please contact sales@quarter4.io



<u>Situitter.com/quarter4io</u>

<u>o</u> <u>instagram.com/quarter4io</u>

Inkedin.com/company/quarter4inc

© 2023 Quarter4 Inc. All Rights Reserved.